Session Name AUL 10-8-2013 8-26 PM Akron Urban League (Presidents Hall) 440 Vernon Odom Boulevard, Akron, OH 44307

Session Attendance Attendance by County															
	Total	Not Identified	Ashtabula	Cuyahoga	Geauga	Lake	Lorain	Mahoning	Medina	Portage	Stark	Summit	Trumbull	Wayne	Outside Region
Akron Urban League	42	1		4						1		35		1	

Polling

Date Created 10/8/2013 5:38:48 PM Active Participants 42

Total Participants 42

Questions

13

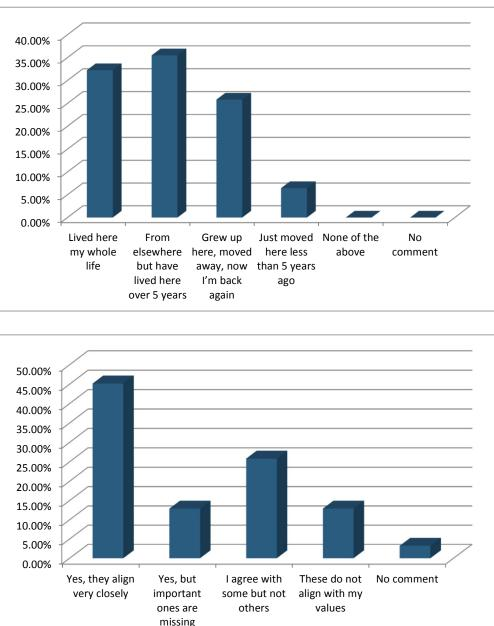
Results by Question

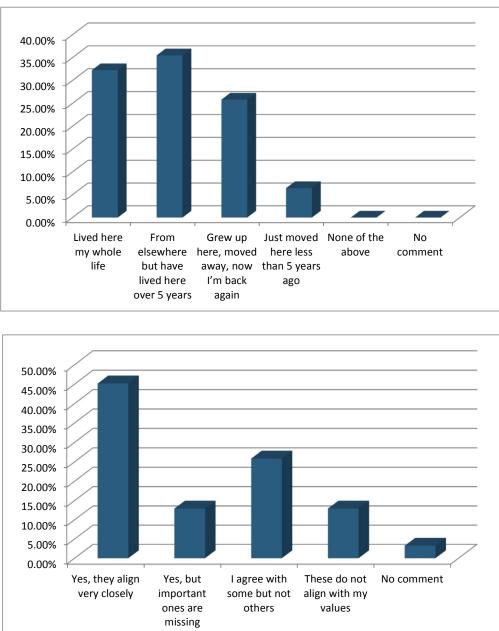
1. What's your relationship with Northeast Ohio? (Multiple Choice)

	Responses		
	Percent	Count	
Lived here my whole life	32.26%	10	
From elsewhere but have lived here over 5 years	35.48%	11	
Grew up here, moved away, now I'm back again	25.81%	8	
Just moved here less than 5 years ago	6.45%	2	
None of the above	0.00%	0	
No comment	0.00%	0	
Totals	100%	31	

2. Do these objectives align with your own values? (Multiple Choice)

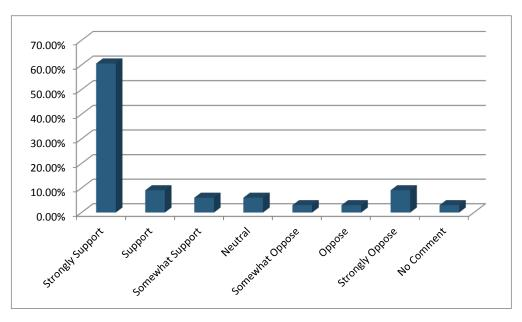
	Responses		
	Percent	Count	
Yes, they align very closely	45.16%	14	
Yes, but important ones are missing	12.90%	4	
I agree with some but not others	25.81%	8	
These do not align with my values	12.90%	4	
No comment	3.23%	1	
Totals	100%	31	





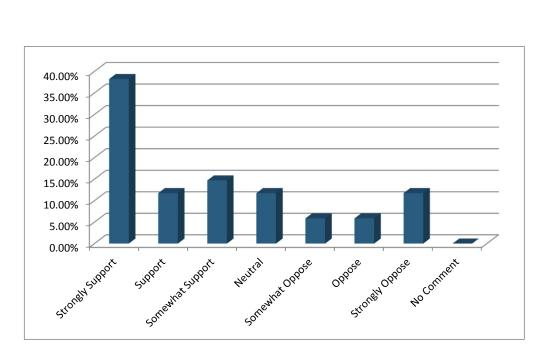
	Responses		
	Percent	Count	
Strongly Support	60.61%	20	
Support	9.09%	3	
Somewhat Support	6.06%	2	
Neutral	6.06%	2	
Somewhat Oppose	3.03%	1	
Oppose	3.03%	1	
Strongly Oppose	9.09%	3	
No Comment	3.03%	1	
Totals	100%	33	

3. Do you support using policy and public dollars to promote reinvestment in established communities versus further outward expansion? (Multiple Choice)



4. Do you support an expansion of compact housing options? (Multiple Choice)

	Responses			
	Percent	Count		
Strongly Support	38.24%	13		
Support	11.76%	4		
Somewhat Support	14.71%	5		
Neutral	11.76%	4		
Somewhat Oppose	5.88%	2		
Oppose	5.88%	2		
Strongly Oppose	11.76%	4		
No Comment	0.00%	0		
Totals	100%	34		

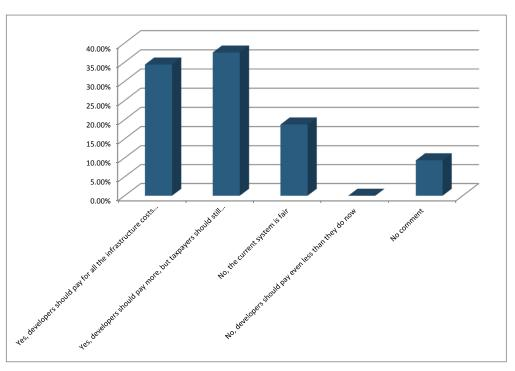


Session Name AUL 10-8-2013 8-26 PM

Akron Urban League (Presidents Hall) 440 Vernon Odom Boulevard, Akron, OH 44307

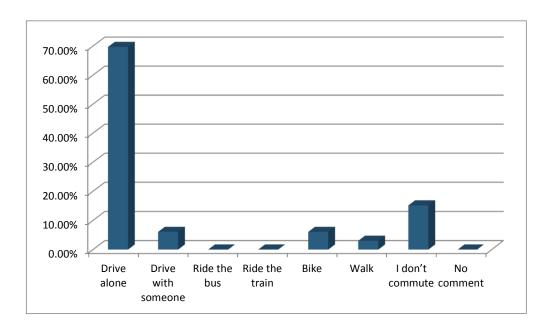
5. Do you think that developers should pay more than they do currently when building on previously undeveloped areas that require major new infrastructure (roads, sewer, etc.)? (Multiple Choice)

	Responses		
	Percent	Count	
Yes, developers should pay for all the infrastructure costs (initial construction and long-term operations/maintenance)	34.38%	11	
Yes, developers should pay more, but taxpayers should still chip in	37.50%	12	
No, the current system is fair	18.75%	6	
No, developers should pay even less than they do now	0.00%	0	
No comment	9.38%	3	
Totals	100%	32	



6. How do you commute? (Multiple Choice - Multiple Response)

	Responses			
	Percent	Count		
Drive alone	69.70%	23		
Drive with someone	6.06%	2		
Ride the bus	0.00%	0		
Ride the train	0.00%	0		
Bike	6.06%	2		
Walk	3.03%	1		
I don't commute	15.15%	5		
No comment	0.00%	0		
Totals	100%	33		



NEOSCC VISION SESSION

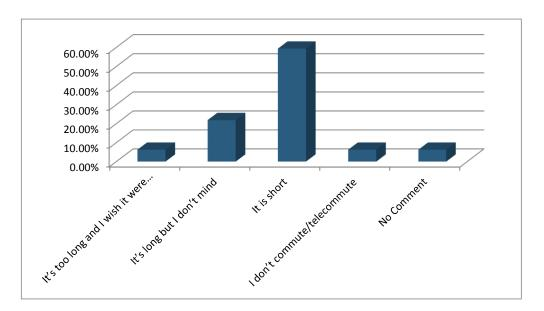
Session Name AUL 10-8-2013 8-26 PM Akron Urban League (Presidents Hall) 440 Vernon Odom Boulevard, Akron, OH 44307

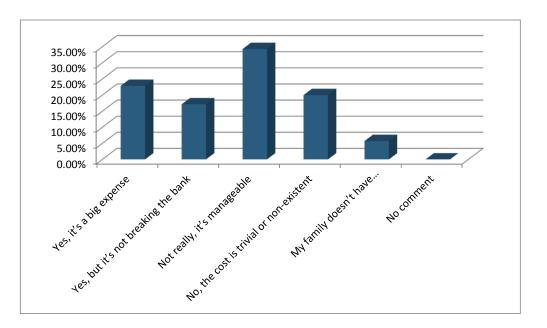
7. How do you view your commute? (Multiple Choice)

	Responses		
	Percent	Count	
It's too long and I wish it were shorter	6.25%	2	
It's long but I don't mind	21.88%	7	
It is short	59.38%	19	
I don't commute/telecommute	6.25%	2	
No Comment	6.25%	2	
Totals	100%	32	

8. Is the cost of transportation an issue for you and your family? (Multiple Choice)

	Responses		
	Percent	Count	
Yes, it's a big expense	22.86%	8	
Yes, but it's not breaking the bank	17.14%	6	
Not really, it's manageable	34.29%	12	
No, the cost is trivial or non- existent	20.00%	7	
My family doesn't have transportation expenses	5.71%	2	
No comment	0.00%	0	
Totals	100%	35	



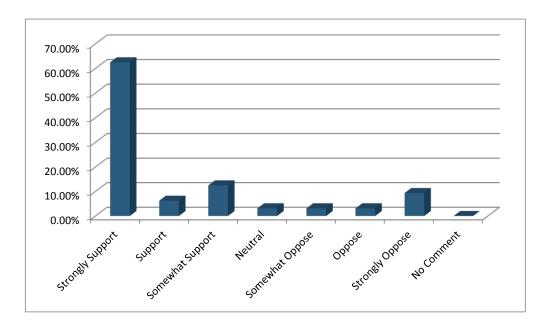


Session Name AUL 10-8-2013 8-26 PM

Akron Urban League (Presidents Hall) 440 Vernon Odom Boulevard, Akron, OH 44307

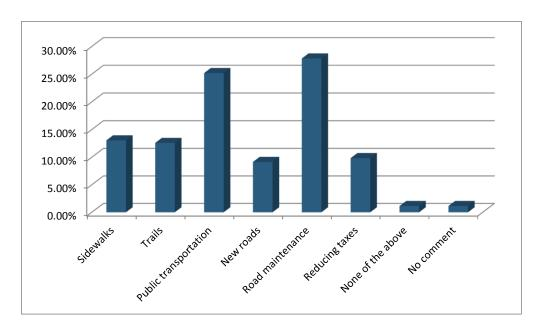
9. Do you support an expansion of the region's public transportation network? (Multiple Choice)

	Responses			
	Percent	Count		
Strongly Support	62.50%	20		
Support	6.25%	2		
Somewhat Support	12.50%	4		
Neutral	3.13%	1		
Somewhat Oppose	3.13%	1		
Oppose	3.13%	1		
Strongly Oppose	9.38%	3		
No Comment	0.00%	0		
Totals	100%	32		



10. Into which of the following would you prefer to invest your tax dollars? (choose up to 3, in order of priority) (Priority Ranking)

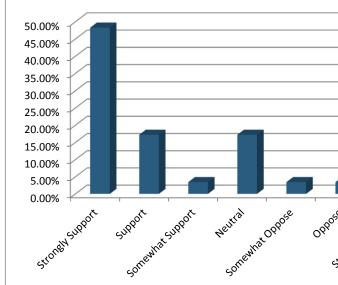
	Responses			
	Percent	Weighted Count		
Sidewalks	13.06%	114		
Trails	12.60%	110		
Public transportation	25.20%	220		
New roads	9.16%	80		
Road maintenance	27.84%	243		
Reducing taxes	9.85%	86		
None of the above	1.15%	10		
No comment	1.15%	10		
Totals	100%	873		



Akron Urban League (Presidents Hall) 440 Vernon Odom Boulevard, Akron, OH 44307

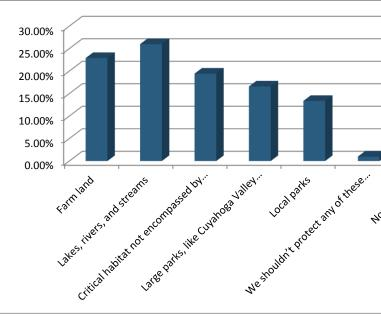
11. Do you support expanding the existing open space network, which includes large protected areas, rivers and stream corridors, scattered conservation areas, and neighborhood parks? (Multiple Choice)

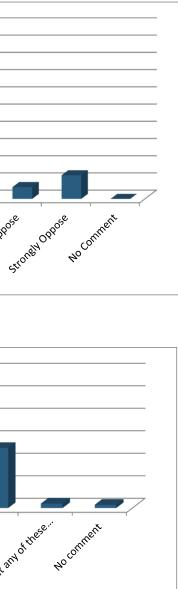
	Responses			
	Percent	Count		
Strongly Support	48.28%	14		
Support	17.24%	5		
Somewhat Support	3.45%	1		
Neutral	17.24%	5		
Somewhat Oppose	3.45%	1		
Oppose	3.45%	1		
Strongly Oppose	6.90%	2		
No Comment	0.00%	0		
Totals	100%	29		



12. Which of the following types of open space are you most interested in protecting or creating (choose all that apply, in order of priority): (Priority Ranking)

	Responses	
	Percent	Weighted Count
Farm land	22.90%	185
Lakes, rivers, and streams	25.99%	210
Critical habitat not encompassed by lakes, rivers, and streams	19.43%	157
Large parks, like Cuyahoga Valley National Park	16.58%	134
Local parks	13.37%	108
We shouldn't protect any of these places	0.99%	8
No comment	0.74%	6
Totals	100%	808





NEOSCC VISION SESSION Session Name AUL 10-8-2013 8-26 PM

Akron Urban League (Presidents Hall) 440 Vernon Odom Boulevard, Akron, OH 44307

13. Do you support this regional vision? (Multiple Choice)

	Responses	
	Percent	Count
Strongly Support	36.67%	11
Support	23.33%	7
Somewhat Support	10.00%	3
Neutral	6.67%	2
Somewhat Oppose	10.00%	3
Oppose	0.00%	0
Strongly Oppose	10.00%	3
No comment	3.33%	1
Totals	100%	30

