Session Name

Stark State 10-15-2013 8-45 PM

Stark State College (Silk Auditorium) 6200 Frank Avenue Northwest, North Canton, OH 44720

Session Attendance		Attendance by County													
	Total	Not Identified	Ashtabula	Cuyahoga	Geauga	Lake	Lorain	Mahoning	Medina	Portage	Stark	Summit	Trumbull	Wayne	Outside Region
Stark State	26	2				1			1	1	19			1	1

Polling

Date CreatedActive ParticipantsTotal Participants10/15/2013 5:36:28 PM1919

Questions

13

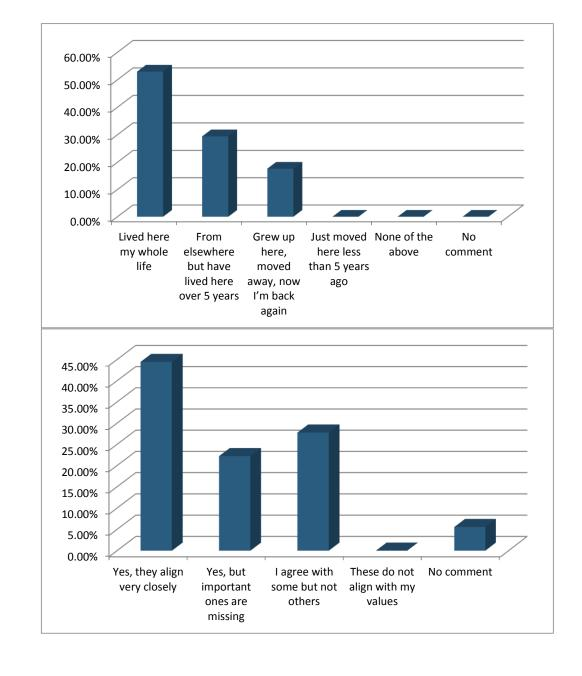
Results by Question

1. What's your relationship with Northeast Ohio? (Multiple Choice)

	Responses		
	Percent	Count	
Lived here my whole life	52.94%	9	
From elsewhere but have lived here over 5 years	29.41%	5	
Grew up here, moved away, now I'm back again	17.65%	3	
Just moved here less than 5 years ago	0.00%	0	
None of the above	0.00%	0	
No comment	0.00%	0	
Totals	100%	17	

2. Do these objectives align with your own values? (Multiple Choice)

	Responses	
	Percent	Count
Yes, they align very closely	44.44%	8
Yes, but important ones are missing	22.22%	4
I agree with some but not others	27.78%	5
These do not align with my values	0.00%	0
No comment	5.56%	1
Totals	100%	18

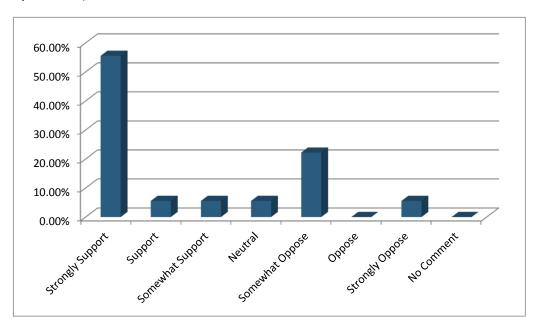


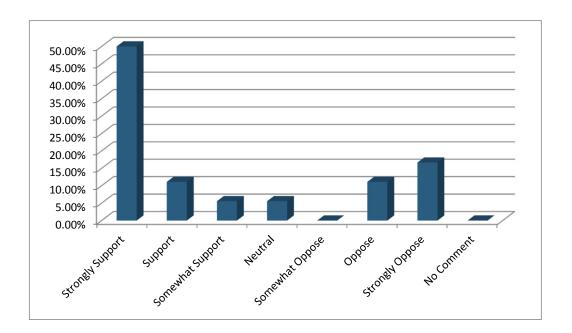
3. Do you support using policy and public dollars to promote reinvestment in established communities versus further outward expansion? (Multiple Choice)

	Responses			
	Percent	Count		
Strongly Support	55.56%	10		
Support	5.56%	1		
Somewhat Support	5.56%	1		
Neutral	5.56%	1		
Somewhat Oppose	22.22%	4		
Oppose	0.00%	0		
Strongly Oppose	5.56%	1		
No Comment	0.00%	0		
Totals	100%	18		

4. Do you support an expansion of compact housing options? (Multiple Choice)

	Responses			
	Percent	Count		
Strongly Support	50.00%	9		
Support	11.11%	2		
Somewhat Support	5.56%	1		
Neutral	5.56%	1		
Somewhat Oppose	0.00%	0		
Oppose	11.11%	2		
Strongly Oppose	16.67%	3		
No Comment	0.00%	0		
Totals	100%	18		





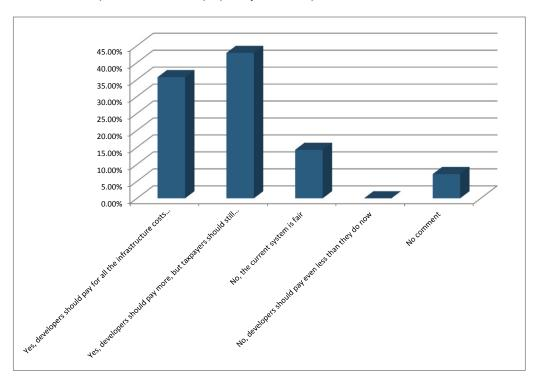
Stark State 10-15-2013 8-45 PM

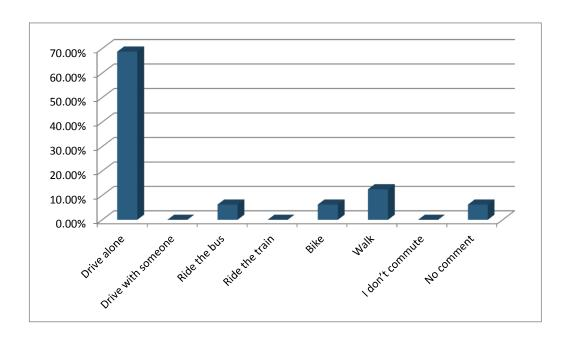
5. Do you think that developers should pay more than they do currently when building on previously undeveloped areas that require major new infrastructure (roads, sewer, etc.)? (Multiple Choice)

	Responses		
	Percent	Count	
Yes, developers should pay for all the infrastructure costs (initial construction and long-term operations/maintenance)	35.71%	5	
Yes, developers should pay more, but taxpayers should still chip in	42.86%	6	
No, the current system is fair	14.29%	2	
No, developers should pay even less than they do now	0.00%	0	
No comment	7.14%	1	
Totals	100%	14	

6. How do you commute? (Multiple Choice - Multiple Response)

	Responses			
	Percent	Count		
Drive alone	68.75%	11		
Drive with someone	0.00%	0		
Ride the bus	6.25%	1		
Ride the train	0.00%	0		
Bike	6.25%	1		
Walk	12.50%	2		
I don't commute	0.00%	0		
No comment	6.25%	1		
Totals	100%	16		





Session Name

Stark State 10-15-2013 8-45 PM

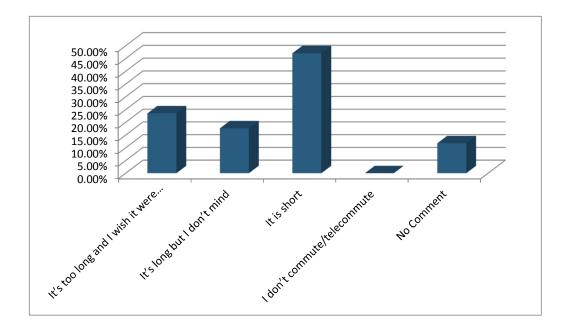
Stark State College (Silk Auditorium) 6200 Frank Avenue Northwest, North Canton, OH 44720

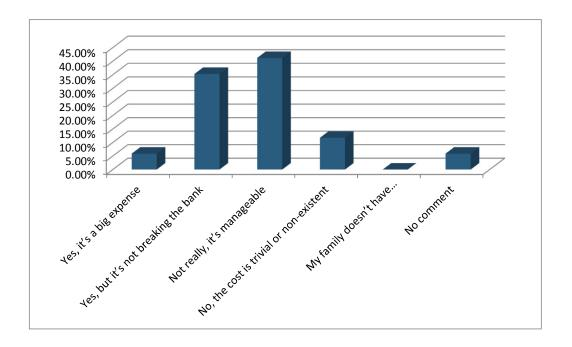
7. How do you view your commute? (Multiple Choice)

	Responses		
	Percent	Count	
too long and I wish it were shorter	23.53%	4	
It's long but I don't mind	17.65%	3	
It is short	47.06%	8	
I don't commute/telecommute	0.00%	0	
No Comment	11.76%	2	
Totals	100%	17	

8. Is the cost of transportation an issue for you and your family? (Multiple Choice)

	nesp	Ulises
	Percent	Count
Yes, it's a big expense	5.88%	
Yes, but it's not breaking the bank	35.29%	
Not really, it's manageable	41.18%	
No, the cost is trivial or non- existent	11.76%	
My family doesn't have transportation expenses	0.00%	
No comment	5.88%	
Totals	100%	





Session Name

Stark State 10-15-2013 8-45 PM

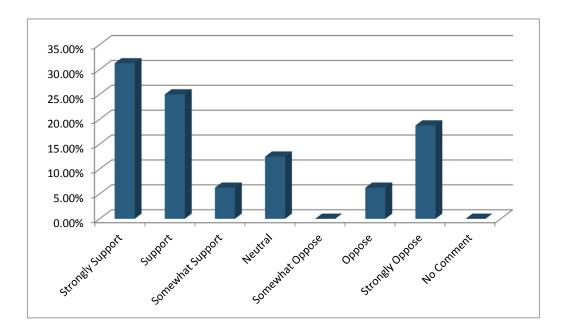
Stark State College (Silk Auditorium) 6200 Frank Avenue Northwest, North Canton, OH 44720

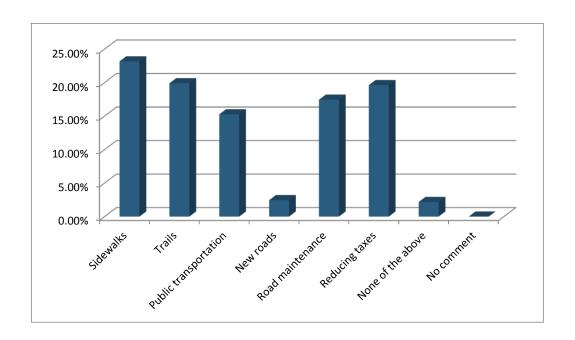
9. Do you support an expansion of the region's public transportation network? (Multiple Choice)

	Responses			
	Percent	Count		
Strongly Support	31.25%	5		
Support	25.00%	4		
Somewhat Support	6.25%	1		
Neutral	12.50%	2		
Somewhat Oppose	0.00%	0		
Oppose	6.25%	1		
Strongly Oppose	18.75%	3		
No Comment	0.00%	0		
Totals	100%	16		

10. Into which of the following would you prefer to invest your tax dollars? (choose up to 3, in order of priority) (Priority Ranking)

	Responses			
	Percent	Weighted Count		
Sidewalks	23.16%	85		
Trails	19.89%	73		
Public transportation	15.26%	56		
New roads	2.45%	9		
Road maintenance	17.44%	64		
Reducing taxes	19.62%	72		
None of the above	2.18%	8		
No comment	0.00%	0		
Totals	100%	367		

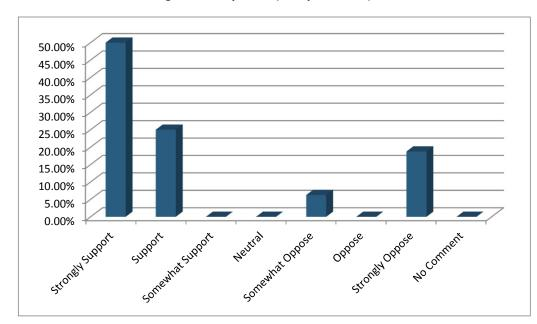




Stark State 10-15-2013 8-45 PM

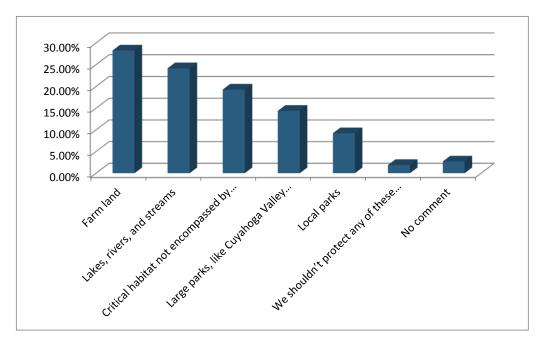
11. Do you support expanding the existing open space network, which includes large protected areas, rivers and stream corridors, scattered conservation areas, and neighborhood parks? (Multiple Choice)

	Responses			
	Percent	Count		
Strongly Support	50.00%	8		
Support	25.00%	4		
Somewhat Support	0.00%	0		
Neutral	0.00%	0		
Somewhat Oppose	6.25%	1		
Oppose	0.00%	0		
Strongly Oppose	18.75%	3		
No Comment	0.00%	0		
Totals	100%	16		



12. Which of the following types of open space are you most interested in protecting or creating (choose all that apply, in order of priority): (Priority Ranking)

	Responses	
	Percent	Weighted Count
Farm land	28.26%	104
Lakes, rivers, and streams	24.18%	89
Critical habitat not encompassed by lakes, rivers, and streams	19.29%	71
Large parks, like Cuyahoga Valley National Park	14.40%	53
Local parks	9.24%	34
We shouldn't protect any of these places	1.90%	7
No comment	2.72%	10
Totals	100%	368



Session Name

Stark State 10-15-2013 8-45 PM

Stark State College (Silk Auditorium) 6200 Frank Avenue Northwest, North Canton, OH 44720

13. Do you support this regional vision? (Multiple Choice)

	Responses	
	Percent	Count
Strongly Support	42.86%	6
Support	21.43%	3
Somewhat Support	14.29%	2
Neutral	0.00%	0
Somewhat Oppose	0.00%	0
Oppose	14.29%	2
Strongly Oppose	7.14%	1
No comment	0.00%	0
Totals	100%	14

