Session Name

Lake Erie College 10-17-2013 9-20 PM

Lake Erie College (Morley Music Hall) 391 West Washington Street, Painesville, Ohio 44077

Session Attendance		Attendance by County													
	Total	Not Identified	Ashtabula	Cuyahoga	Geauga	Lake	Lorain	Mahoning	Medina	Portage	Stark	Summit	Trumbull	Wayne	Outside Region
Lake Erie College	72	9			2 2	0 4	.0		1	1					

Date CreatedActive ParticipantsTotal Participants10/17/2013 6:09:25 PM5656

Questions 13

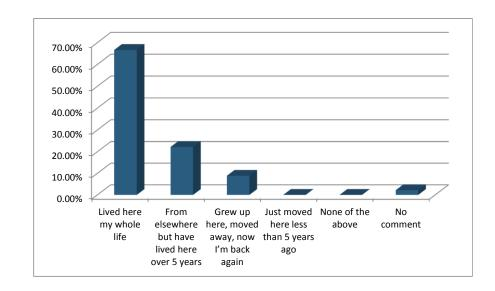
Results by Question

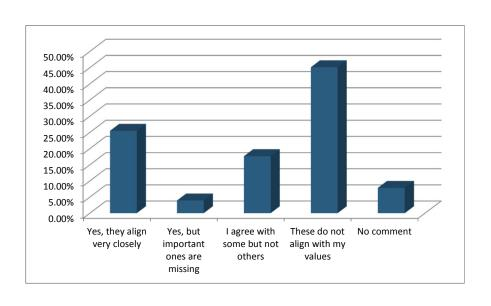
1. What's your relationship with Northeast Ohio? (Multiple Choice)

	Responses		
	Percent	Count	
Lived here my whole life	66.67%	30	
From elsewhere but have lived here over 5 years	22.22%	10	
Grew up here, moved away, now I'm back again	8.89%	4	
Just moved here less than 5 years ago	0.00%	0	
None of the above	0.00%	0	
No comment	2.22%	1	
Totals	100%	45	

2. Do these objectives align with your own values? (Multiple Choice)

	Responses		
	Percent	Count	
Yes, they align very closely	25.49%	13	
Yes, but important ones are missing	3.92%	2	
I agree with some but not others	17.65%	9	
These do not align with my values	45.10%	23	
No comment	7.84%	4	
Totals	100%	51	





Session Name

Lake Erie College 10-17-2013 9-20 PM

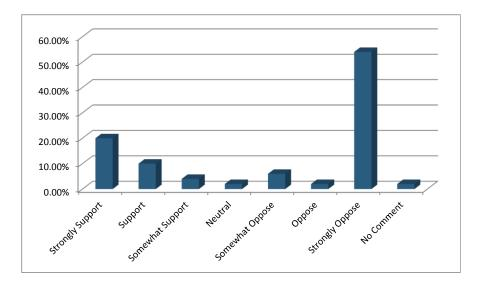
Lake Erie College (Morley Music Hall) 391 West Washington Street, Painesville, Ohio 44077

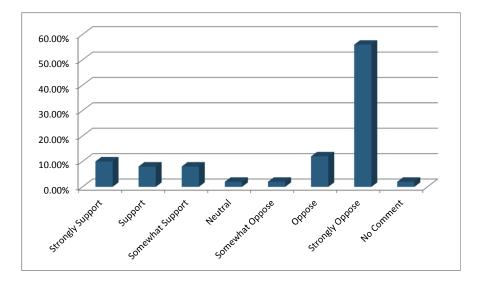
3. Do you support using policy and public dollars to promote reinvestment in established communities versus further outward expansion? (Multiple Choice)

	Responses			
	Percent	Count		
Strongly Support	20.00%	10		
Support	10.00%	5		
Somewhat Support	4.00%	2		
Neutral	2.00%	1		
Somewhat Oppose	6.00%	3		
Oppose	2.00%	1		
Strongly Oppose	54.00%	27		
No Comment	2.00%	1		
Totals	100%	50		

4. Do you support an expansion of compact housing options? (Multiple Choice)

	Responses			
	Percent	Count		
Strongly Support	10.00%	5		
Support	8.00%	4		
Somewhat Support	8.00%	4		
Neutral	2.00%	1		
Somewhat Oppose	2.00%	1		
Oppose	12.00%	6		
Strongly Oppose	56.00%	28		
No Comment	2.00%	1		
Totals	100%	50		





Lake Erie College 10-17-2013 9-20 PM

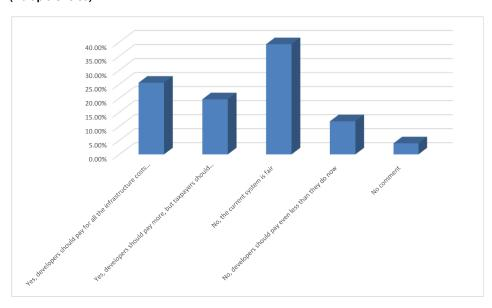
Lake Erie College (Morley Music Hall) 391 West Washington Street, Painesville, Ohio 44077

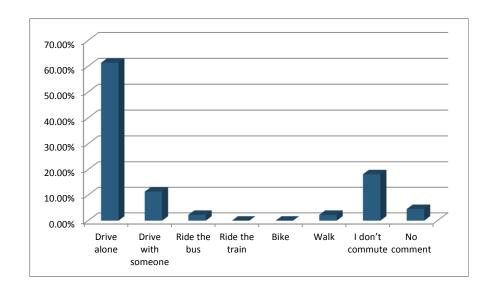
5. Do you think that developers should pay more than they do currently when building on previously undeveloped areas that require major new infrastructure (roads, sewer, etc.)? (Multiple Choice)

	Responses	
	Percent	Count
Yes, developers should pay for all the infrastructure costs (initial construction and long-term operations/maintenance)	25.49%	13
Yes, developers should pay more, but taxpayers should still chip in	19.61%	10
No, the current system is fair	39.22%	20
No, developers should pay even less than they do now	11.76%	6
No comment	3.92%	2
Totals	100%	51

6. How do you commute? (Multiple Choice - Multiple Response)

	Responses			
	Percent	Count		
Drive alone	61.36%	27		
Drive with someone	11.36%	5		
Ride the bus	2.27%	1		
Ride the train	0.00%	0		
Bike	0.00%	0		
Walk	2.27%	1		
I don't commute	18.18%	8		
No comment	4.55%	2		
Totals	100%	44		





Session Name

Lake Erie College 10-17-2013 9-20 PM

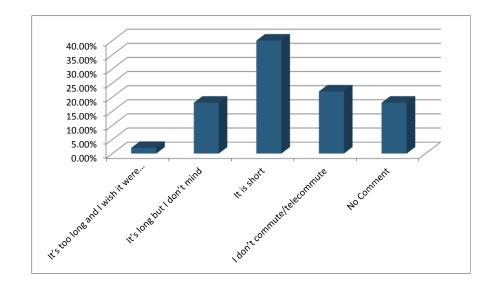
Lake Erie College (Morley Music Hall) 391 West Washington Street, Painesville, Ohio 44077

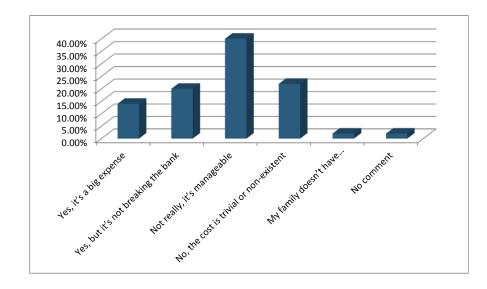
7. How do you view your commute? (Multiple Choice)

	Responses		
	Percent	Count	
It's too long and I wish it were shorter	2.00%	1	
It's long but I don't mind	18.00%	9	
It is short	40.00%	20	
I don't commute/telecommute	22.00%	11	
No Comment	18.00%	9	
Totals	100%	50	

8. Is the cost of transportation an issue for you and your family? (Multiple Choice)

	Responses		
	Percent	Count	
Yes, it's a big expense	14.00%	7	
Yes, but it's not breaking the bank	20.00%	10	
Not really, it's manageable	40.00%	20	
No, the cost is trivial or non-existent	22.00%	11	
My family doesn't have transportation expenses	2.00%	1	
No comment	2.00%	1	
Totals	100%	50	





Session Name

Lake Erie College 10-17-2013 9-20 PM

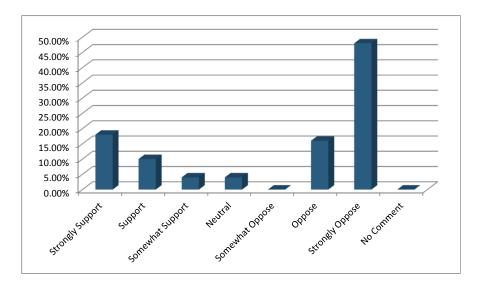
Lake Erie College (Morley Music Hall) 391 West Washington Street, Painesville, Ohio 44077

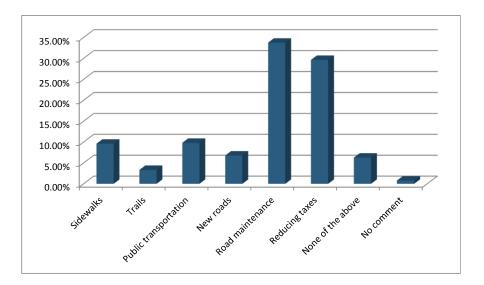
9. Do you support an expansion of the region's public transportation network? (Multiple Choice)

	Responses			
	Percent	Count		
Strongly Support	18.00%	9		
Support	10.00%	5		
Somewhat Support	4.00%	2		
Neutral	4.00%	2		
Somewhat Oppose	0.00%	0		
Oppose	16.00%	8		
Strongly Oppose	48.00%	24		
No Comment	0.00%	0		
Totals	100%	50		

10. Into which of the following would you prefer to invest your tax dollars? (choose up to 3, in order of priority) (Priority Ranking)

	Responses		
	Percent	Weighted Count	
Sidewalks	9.62%	98	
Trails	3.34%	34	
Public transportation	9.81%	100	
New roads	6.77%	69	
Road maintenance	33.76%	344	
Reducing taxes	29.64%	302	
None of the above	6.28%	64	
No comment	0.79%	8	
Totals	100%	1019	



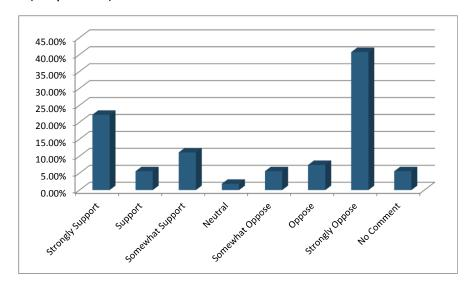


Lake Erie College 10-17-2013 9-20 PM

Lake Erie College (Morley Music Hall) 391 West Washington Street, Painesville, Ohio 44077

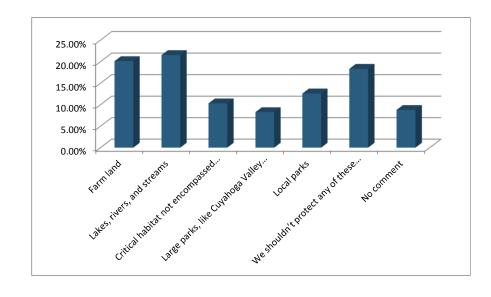
11. Do you support expanding the existing open space network, which includes large protected areas, rivers and stream corridors, scattered conservation areas, and neighborhood parks? (Multiple Choice)

	Responses			
	Percent	Count		
Strongly Support	22.22%	12		
Support	5.56%	3		
Somewhat Support	11.11%	6		
Neutral	1.85%	1		
Somewhat Oppose	5.56%	3		
Oppose	7.41%	4		
Strongly Oppose	40.74%	22		
No Comment	5.56%	3		
Totals	100%	54		



12. Which of the following types of open space are you most interested in protecting or creating (choose all that apply, in order of priority): (Priority Ranking)

	Responses	
	Percent	Weighted Count
Farm land	20.13%	158
Lakes, rivers, and streams	21.53%	169
Critical habitat not encompassed by lakes, rivers, and streams	10.32%	81
Large parks, like Cuyahoga Valley National Park	8.28%	65
Local parks	12.61%	99
We shouldn't protect any of these places	18.34%	144
No comment	8.79%	69
Totals	100%	785



Session Name

Lake Erie College 10-17-2013 9-20 PM

Lake Erie College (Morley Music Hall) 391 West Washington Street, Painesville, Ohio 44077

13. Do you support this regional vision? (Multiple Choice)

	Responses		
	Percent	Count	
Strongly Support	9.43%	5	
Support	9.43%	5	
Somewhat Support	3.77%	2	
Neutral	1.89%	1	
Somewhat Oppose	3.77%	2	
Oppose	3.77%	2	
Strongly Oppose	64.15%	34	
No comment	3.77%	2	
Totals	100%	53	

